**English Language Edition** 

# HOW TO ENJOY TOKYO!

Manners & Customs Handbook Good Manuers Jon an Enjoyable Inip

TOKYO METROPOLITAN GOVERNMENT

# How to Use This Booklet

We are frequent repeaters to Japan. In this booklet, let us in Japanese manners and customs we have observed. Our advi categories that may most likely relate to your stay in Japan. one while practicing what we advise!



Moving to your destination



Moving around town

# We'll be back again







troduce some of the typical ce is stated under five major Make your visit an enjoyable





Enjoying shopping

# 4. Shopping





This booklet contains basic manners and customs to be kept in mind as well as things to be aware of, which relate to Japanese cultures. For details of each category, please confirm them as illustrated.

### Transportation

This section introduces typical questions and difficulties you may encounter in relation to transportation. Enjoy traveling around our city while giving consideration to those around you!

### When boarding trains

Wait until arriving passengers have left the train before getting on board.

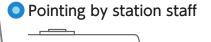
The proper manner is to wait beside the train door so that you don't stand in the way of arriving passengers.

### Taking photos in the station area

Be careful of accidents when taking photos on platforms and other areas in the station.



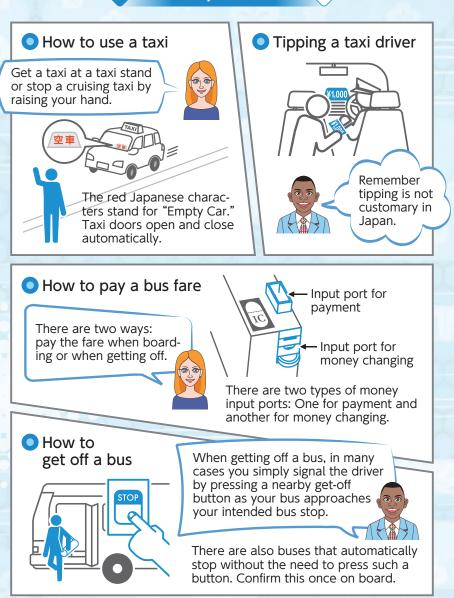
Taking photos close by a train is very dangerous.



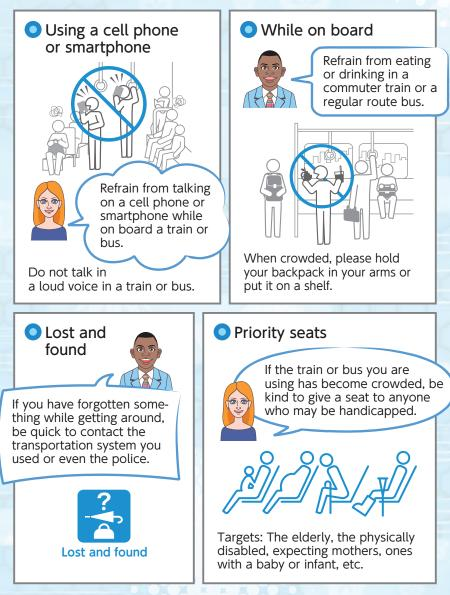
010

Station staff often points in the direction of an approaching train as a safety warning.

He does not point at passengers or you who are waiting on the platform. **Transportation** 



### Transportation



### Accommodation facilities / Taking a bath

This section introduces typical questions and difficulties you may encounter when utilizing accommodation facilities or taking a bath. Note especially that traditional Japanese facilities have unique manners and rules to abide by. You will enjoy your visit even more by understanding these basic manners and rules!

### Accommodation payment system

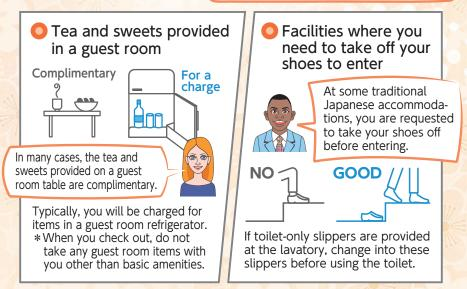





The more guests, the higher the accommodation charge becomes.



In many cases, traditional Japanese accommodations are charged by the number of guests and not on a per-room basis. When making a reservation, confirm the payment system of the facility you stay at.









This section introduces typical questions and difficulties you may encounter at restaurants. Note that ordering and payment methods may vary according to the type of establishment!

Restaurants

### Food taboos and allergies



In Japan, the number of restaurants that accommodate those who have food taboos or are allergic to particular food ingredients is increasing.

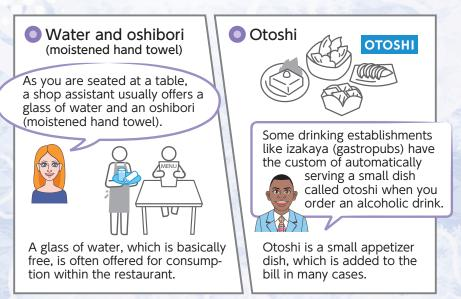
ē



#### List of Ingredients Used

Some restaurants post a pictogram listing food ingredients used that are allergenic or related to food taboos.

If you are concerned about such a problem, check with the restaurant before you make a reservation or place an order.



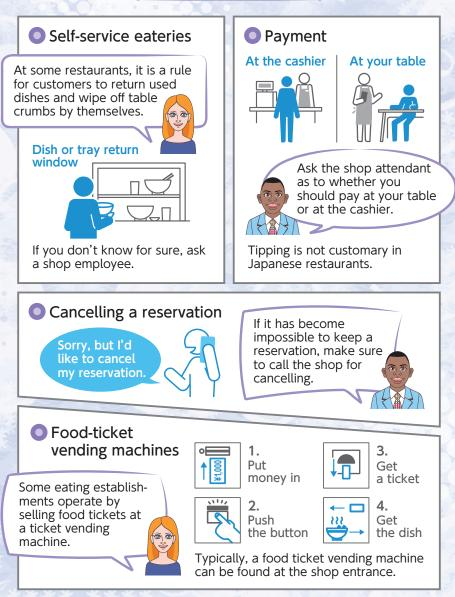
### Restaurants

ē

#### Japanese eating Japanese eating etiquette 1 etiquette 2 In Japan, it is considered to be good manners to eat with a bowl in one hand and your chopsticks in the other. It is considered good manners to consume Slurp, food completely without leaving any Slurp, thing half-eaten. Slurp Also, try not to soil the table or floor. Enjoy a soil-free It is common for Japanese to eat soba and udon noodle meal. dishes while slurping. Restaurant rule for bringing in food or The number of items taking it home to order Most Japanese restaurants don't allow customers to bring in food or drink or take uneaten food home. NO NO GOOD NO It is common for Japanese to order more than one item. If you don't know it for sure, ask a shop assistant.

**Restaurants** 

ŏ



### Shopping

This section introduces typical questions and difficulties you may encounter while shopping. Enjoy shopping while using good manners so as not to bother other shoppers!

### O Declared values



There are two types of consumption tax: 10% and 8%. 8% is applied mainly to food and beverage products, excluding alcoholic beverages and eating out.



Prices are listed with tax included.

\* The consumption tax rate used in the above example is as of June 30, 2021.

### Tax exemption

There are two types of tax exemption: (1) Tax-free (for consumption tax) and (2) Duty-free (for consumption tax, customs duty, liquor tax, tobacco tax, etc.).

#### Symbol mark for tax-free shops



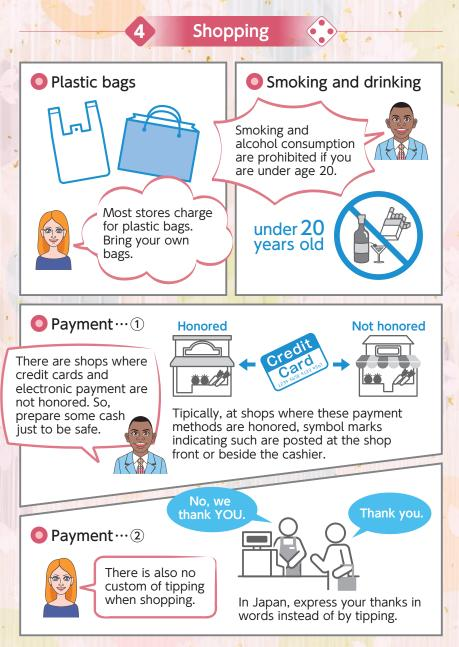
Japan. Tax-free Shop

Tax-free shops can be found on various streets and shopping districts while duty-free shops are located in the departure area of international airports.



# Shopping

	N
• Trying it on	Clothing sizes
	Sizes of clothing in Japan are typically expressed in S, M and L.
	Men's sizes (cm) Height Chest girth Waist
	<b>S</b> 162-168 85-91 71-77
	M 167-173 89-95 75-81
Ask a shop assistant	L 172-178 93-99 79-85
before trying a piece	XL 177-183 97-103 83-89
of clothing on.	Example: JASPO Standard sizes
Some shops set a limit to the number of items you can bring into the fitting room.	Size notations may vary according to brand and maker. * 1inch=2.54cm 1foot=30.48cm
Product examination	OUnpacking a product before payment
	Do not unpack an article you wish to purchase before payment is completed.
In case you don't want to purchase a product you have picked up and examined, return it to its original place.	NOSO
Try not to touch the products unnecessarily.	If you want to confirm the package content before payment, ask a shop clerk.



## In public places

This section introduces typical questions and difficulties you may encounter in public places. Whether on the street or in tourist areas, enjoy your visit while giving proper consideration to those around you!



### Waiting in a line / How to use an escalator

5

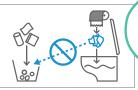


Cutting into a line or allowing family members or friends to do so is considered improper! When using an escalator, hold the handrail and do not walk up or down. If you are in a hurry, it's

#### Rest rooms



Use the traditional Japanese toilet bowl in the proper direction.



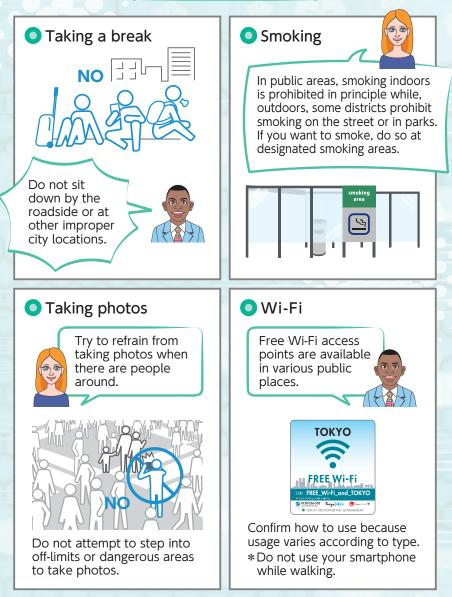
Do not throw used toilet paper in the trash but flush it properly. In Japan, there are two types of toilets: western-style and traditional Japanese-style.

better to use stairs.



In public places

5



<sup>17 \*</sup>The above examples are provided to illustrate general ideas and common practices.

## **Useful Websites**



# **GC**≻TOKYO

**TOKYO FREE Wi-Fi** 

\_ يو الحر و الله

https://www.gotokyo.org/en/index.html

Filled with the latest information on sightseeing in Tokyo. Please be sure to visit our website.





Find the restaurant in Tokyo that best suits your tastes!



http://www.wifi-tokyo.jp/

This is a public wireless LAN (Wi-Fi) service that foreign visitors or public facility users can use free of charge at the Tokyo Metropolitan Government offices, public gardens, museums, etc.

#### 🌞 Tokyo Medical Institution Information Service "Himawari"

https://www.himawari.metro.tokyo.jp/qq13/qqport/tomintop/other/fks230.php

This website allows you to locate medical institutions in Tokyo that can offer medical services in 16 foreign languages in addition to Japanese. [Languages available: English, Korean, Chinese (simplified)]



#### Tokyo Metropolitan Government Disaster Prevention Website



#### https://www.bousai.metro.tokyo.lg.jp/

This website disseminates evacuation and other disaster-related information while calling your attention to disaster preparedness and introducing safety initiatives taken by the Tokyo Metropolitan Government.

### Safety tips

https://play.google.com/store/apps/ details?id=jp.co.rcsc.safetyTips.android : Android



Supervised by the Japan Tourism Agency, this application provides foreign visitors with important disaster information. Using push notification service, it issues warnings such as earthquake early warning, tsunami warning, emergency weather warning, volcanic eruption warning and so on.



iOS: https://itunes.apple.com/jp/app/safety-tips/id858357174?mt=8

Emergency Contacts To call the police (for accidents and crimes) To call an ambulance (for injury and illness) or fire engine (fire) English Language Edition





Tourism Division, Bureau of Industrial and Labor Affairs 2-8-1, Nishi-Shinjuku, Shinjuku-ku, Tokyo 163-8001, JAPAN

Registration number 5 (235)